


Office of the Refugee Relief and Repatriation Commissioner Cox's Bazar



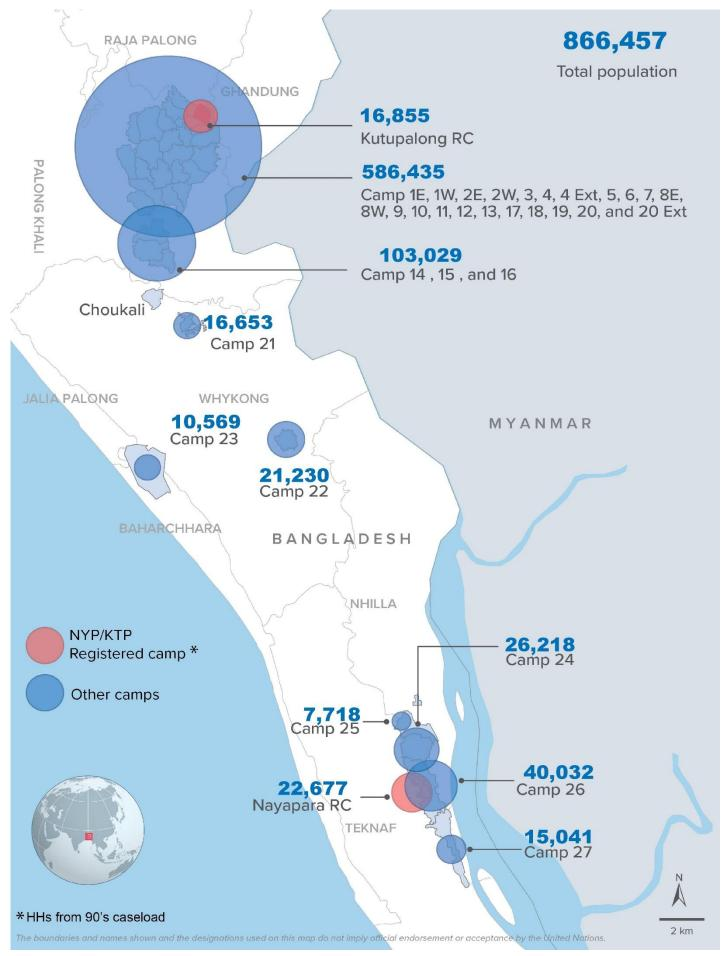
www.rrrc.gov.bd contact@rrrc.gov.bd

<u>Report at a Glance</u>

Index:

SL	Details	Page	SL	Details	Page
1	Total Number of FDMNs		19	Nutrition	
2	New born babies per year on total FDMNs		20	Excavation of canal in camp area	
3	List handed over to Myanmar		21	Preparedness for Disaster	
4	Cleared by Myanmar		22	Measures taken to protect from wild elephants	
5	Orphan		23	Conservation of Environment and Forest	
6	Pregnant Women per year		24	Education	
7	Camp area		25	Repatriation activities	
8	Camp		26	Joint Registration	
9	CiC office		27	Waste Management	
10	a) Temporary Shelterb) Mid-term shelter		28	Electrification in the camp area	
11	Providing food assistance (December, 2020)		29	The World Bank and the Asian Development Bank projects	
12	Tube wells		30	Livelihood skills training	
13	Latrines		31	Barbed Wire Fence	
14	Bathing Cubicles		32	Shifting of Camp 23 (Shamlapur)	
15	Road Construction		33	Information about Bhashanchar	
16	Health and medical services		34	Information about Repatriation	
17	COVID-19 Update (10/01/21)		35	Exchange of FDMN data with Myanmar	
18	Preventive Measures for COVID-19 (10/12/20)		36		

FDMN Camp Map



This map has taken from UNHCR website.

Campwise Population breakdwon

-

Camp	Total Families	Total Individuals	below Infa		between Child	100 C	between 5 Child		between 12 Child		between 1 Adı	Sec. 1	60+ Elde	
			Female	Male	Female	Male	Female	Male	Female	Male	Female	Male	Female	Male
Camp 15	10,510	49,789	168	185	3,509	3,661	5,511	5,731	3,176	3,535	12,182	10,044	926	1,161
Camp 13	8,793	41,536	87	92	2,876	3,187	4,790	4,891	2,660	2,986	10,119	8,253	711	884
Camp 26	9,000	40,167	61	52	2,882	2,939	4,639	4,836	2,881	3,002	10,147	7,342	629	757
Camp 1W	8,378	37,987	101	98	2,481	2,579	4,337	4,435	2,472	2,653	9,450	7,833	711	837
Camp 1E	8,486	37,791	100	101	2,499	2,719	4,173	4,266	2,413	2,656	9,398	7,969	645	852
Camp 7	8,272	37,006	72	75	3,099	3,084	4,092	4,211	2,232	2,400	9,064	7,269	609	799
Camp 3	8,046	35,557	88	112	2,615	2,693	3,939	4,089	2,215	2,507	8,843	7,158	606	692
Camp 9	7,191	32,866	77	72	2,537	2,601	3,553	3,599	2,096	2,240	8,115	6,646	570	760
Camp 14	6,610	32,059	121	102	2,471	2,562	3,470	3,748	2,154	2,334	7,571	6,165	620	741
Camp 8W	6,597	30,635	92	96	2,430	2,443	3,432	3,498	1,870	2,089	7,472	6,130	472	611
Camp 4	7,040	29,927	96	95	2,319	2,418	3,166	3,421	1,858	2,007	7,559	6,045	435	508
Camp 11	6,172	29,792	58	72	2,068	2,077	3,434	3,460	1,936	2,160	7,276	6,144	477	630
Camp 10	6,323	29,648	77	92	2,282	2,337	3,176	3,353	1,897	2,039	7,398	5,939	470	588
Camp 8E	6,229	29,407	61	92	2,100	2,140	3,124	3,321	1,929	2,070	7,404	6,044	450	672
Camp 18	6,089	27,113	87	106	2,252	2,394	2,949	2,974	1,662	1,736	6,726	5,349	358	520
Camp 24	5,793	26,030	61	59	1,761	1,804	3,038	3,158	1,876	1,955	6,611	4,839	391	477
Camp 12	5,318	25,728	52	50	1,907	1,972	2,700	2,934	1,824	1,900	6,297	5,074	481	537
Camp 2E	6,094	25,705	67	75	1,996	2,068	3,069	3,113	1,561	1,743	6,420	4,762	394	437
Camp 5	5,495	24,463	80	93	2,141	2,238	2,617	2,668	1,425	1,606	5,941	4,753	404	497
Camp 2W	5,472	23,694	49	63	1,684	1,842	2,802	2,830	1,505	1,638	5,897	4,514	366	504
Camp 19	4,880	23,107	85	67	1,541	1,724	2,562	2,730	1,566	1,702	5,748	4,562	373	447
Camp 6	4,836	22,723	45	32	1,903	1,897	2,559	2,716	1,373	1,476	5,401	4,470	358	493
Nayapara RC **	4,363	22,580	111	94	1,085	1,109	2,068	2,160	2,042	2,036	6,356	4,744	394	381
Camp 22	4,290	21,236	51	37	1,422	1,464	2,499	2,657	1,463	1,594	5,068	4,206	331	444
Camp 16	4,477	20,758	53	65	1,624	1,645	2,201	2,352	1,440	1,480	4,964	4,170	338	426
Kutupalong RC **	3,140	16,855	110	97	750	840	1,597	1,744	1,445	1,480	4,551	3,744	239	258
Camp 21	3,882	16,603	49	46	1,314	1,310	1,867	1,880	996	1,024	4,116	3,493	231	277
Camp 17	3,798	16,397	31	45	1,340	1,482	1,788	1,848	960	1,046	4,097	3,212	231	317
Camp 27	3,253	14,990	9	11	1,038	1,066	1,766	1,838	1,033	1,074	3,775	2,858	227	295
Camp 23	2,382	10,504	19	10	741	830	1,336	1,351	728	742	2,593	1,801	162	191
Camp 20 Ext	1,896	8,083	24	27	737	734	868	911	430	484	1,987	1,631	108	142
Camp 25	1,558	7,607	20	15	470	499	959	956	549	593	1,881	1,391	133	141
Camp 4 Ext	1,693	7,130	23	20	661	666	747	782	382	418	1,784	1,408	90	149
Camp 20	1,576	6,804	17	23	591	591	697	783	414	422	1,716	1,347	81	122
Total	187,932	862,277	2,302	2,371	63,126	65,615	95,525	99,244	56,463	60,827	213,927	171,309	14,021	17,54

* Sorted by descending order of Population per camp.
* Kutupalong RC includes 14,838 registered refugees of 2,615 families and Nayapara RC includes 20,681 registered refugees of 3,697 families.

This information has taken from UNHCR website.

Sl.	Subject/Activities	Current Position	Remarks
	Total Number of FDMNs	Joint Registration 8,66,457 Individuals 1,88,540 Families Post 2016 Refugee Population (96%)	From the influx started on 25th August, 2017 till now 8,30,938 FDMNs (Forcibly Displaced Myanmar Nationals) from 1,82,228 families have taken shelter in Bangladesh. Prior to that 35,519 (4%) refugees from 6,312 families got shelter in Kutupalong & Naya Para Registered Camps. At present,
01		8,30,938 Individuals	Children-52%
		1,82,228 Families	Adult-45%
			Older Persons-3%
		Joint Govt. of Bangladesh- UNHCR Population Factsheet (as of December 31, 2020)	Persons with Disability-1% Male-4,47,442 (48%)
			Female-4,19,015 (52%)
02.	New born babies per year on total FDMNs	 30,438 (UNHCR Fact Sheet Data) 30,000 (Health Sector Data) 	As per Population Fact sheet of UNHCR & Health Sector.
03.	List handed over to Myanmar	8,29,036 (individual) 1,86,228 (families)	List have been handed over to the Myanmar authorities for obtaining clearance for a total of 8,29,036 people (1,86,228 families).
04.	Cleared by Myanmar	27,669 (individual)	The clearance of 27,669 people has been obtained from Myanmar authorities.
05.	Orphan	39,841 (Male -19,059 Female-20,782)	Department of Social Services had conducted a survey. For the well-being and safety of Orphans Department of Social Services and UNICEF jointly aiding Cash assistance from 10th June, 2018 to the families who are taking care of the orphans.
06.	Pregnant Women per year	 35,004 (UNHCR Fact Sheet Data) 35,000 (Health Sector Data) 	In the beginning Directorate General of Family Planning started a survey on it through some NGOs with the support of UNFPA. At present the survey is kept stopped. However, provided data are collected from the Population Fact sheet of UNHCR & Health Sector.
07.	Camp area	6,500 Acres	On September, 2017 in the initiatial stage primary estimation was 2,000 acres of land will be needed to set up shelter but, for the gradual increase of Shelter seeker (FDMN) the area of camp needed to be extended and required amount of land was re-estimated 3,500 acres of land atUkhiya, Kutupalong-Balukhali. Later, More 500 acres of land was acquired for the re- location of Some FDMN who were under the risk of land slide and flood. Besides, extended area of Hakimpara, jamtoli, Putibunia in Ukhiya, Kerontoli, Unchiprang, Alikhali, Leda, Jadimura, NayaparaShalban and Shamlapur in Teknaf has been brought under the camp management system. The area used for the new camps is about 6,500 acres.
08.	Camp	34 Old Registered Camps-02	To ease the administrative management Kutupalong-Balukhali new camp area has been

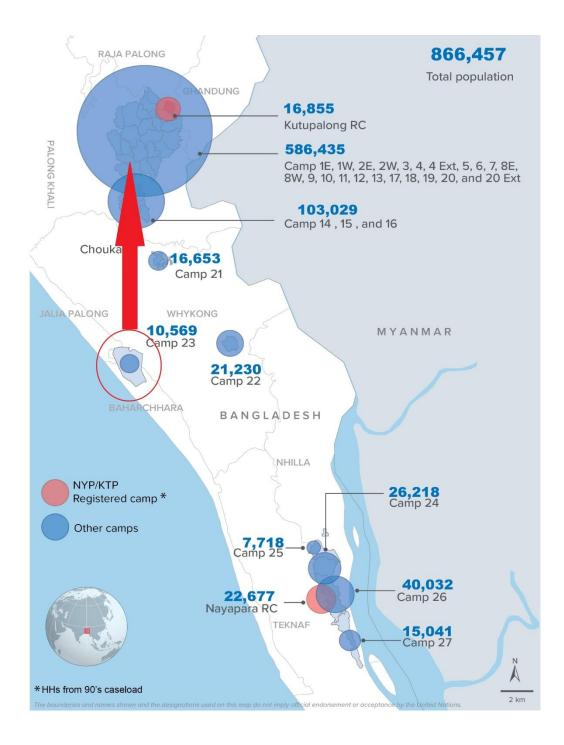
		New FDMN Camps-32 (Ukhya -26 Teknaf-08)	subdivided into 22 new camps. Besides, Hakimpara, jamtoli, Putibunia in Ukhiya, Kerontoli, Unchiprang, Alikhali, Leda, Jadimura, NayaparaShalban and Shamlapur in Teknaf are each designated as separate camps. As a result, the number of total camps becomes 32. Officers posted by Ministry of Public Administration are assigned for administrative management of the camps.
09.	CiC office	28	BRAC has Constructed 28 CiC offices financed by UNHCR.
10.	Temporary Shelter	2,05,958	Primarily the target was to build 84,000 temporary shelters. As later the influx of FDMN continued and meanwhile the number of newly
	Mid-term shelter	6,649	entered shelter seeking family rose to more than 2,00,000 so that the number of shelters had to be increased.
11.	Providing food assistance (December, 2020)	WFP (December 2020) Number of people reched- 8,56,663 General Food Distribution- 13,724 (1%) Through E-Voucher- 8,42,939 (99%)	General Food Distribution (GFD) Rice: 12 kgs Pulse: 04 kgs Oil: 1 litre For per individual monthly E-Voucher Assistance (WFP Outlets) BDT 931.10 per individual for 16 food items from 21 outlets as value voucher and 1 kg yellow split peas as commodity voucher. 30% of the beneficiaries who are most vulnerable received additional voucher of 253.94 BDT to purchase fresh food items at WFP fresh food corners located in 10 E- Voucher outlets and one GFD point.
12.	Tube wells	8,925	 (a) 6,007 shallow tube wells, 3,632 deep tube wells and 11 wells have been set at all the camps till now. Among them 246 shallow tube wells have been decommissioned already. At present, no shallow tube well is not allowed to set in the camps. (b) To supply water to 30,000 people, an immense submersible water facility of 1,400ft deep at camp 12 of Kutupalong-Balukhali new camp area in Ukhiya is about to end by joint initiative of JICA and IOM.
13.	Latrines	57,363	 (a) 8,694 latrines have been out of order which were set earlier. A plan in process to replace decommissioned latrines and to set new latrines if necessary. Meanwhile, 11,500 latrines has been set at Kutupalong-Balukhali new camp area in Ukhiya through AFD by co-operation of UNICEF. (b) Fecal sludge management initiatives of small and middle scale have been granted for continuing the usability of those latrines. In the meantime, A fecal sludge treatment (FST)

14.	Bathing Cubicles	18,522	having the ability to manage the garbage of 1,50,000 persons has been set by OXFAM funded by UNHCR at camp 4(ext.) in Kutupalong. Till now, 18,522 bathrooms have been set at camp area.
15.	Road Construction	59.6 km	(a) 52km. of 14 roads under implementation by LGED has been completed.
			(b) A 10km. long main road under construction by AFD funded by UNHCR has been completed. 3 box culvert and 9 pipe culverts have been constructed jointly by IOM and UUNHCR.
			(c) The construction of 6.4km. HBB road of (05) five access road has been constructed by IOM.
16.	Health and medical services	Health Post -97 Primary Health Care Centre-38 Field Hospital-4 Diarrhea Treatment Centre-4 PHC and Field Hospital remain	(a) A total of four (04) field hospitals and 38 primary health care centers and 97 health post in the camps and within area have been set. Among them 33 hospitals/health care centers are serving 24 hours.
		open 24/7 COVID-19 Hospital-12 Sample Collection Centres-23	(b) A total of 963 IPD beds at those hospitals/health care centers have been commenced.
			(c) Competency of Cox's Bazar Sadar Hospital and Upazilla Hospitals has been escalated.
			(d) Department of Family Planning is providing family planning facilities and health facilities to mothers and children through 12 centers.
			(e) Efficiency has been boosted up of present health care centers (incl. 35 bed Cholera hospital) operated by MSF and RHU.
			(f) At present, 124 Government and Non-Government organizations are providing their service to all the camps.
			(g) COVID-19 related more information will be available in section 29 & 30 in this report.
17.	COVID-19 Update (10/01/21)	Diagnosed-24,280 Confirmed Cases- 371 Recovered-356 Death-10 Institutional Isolation-05	Last Update by RHU
18.	Preventive Measures for	Total 1756 people are quarantined till now	Measures Taken: Total number of active SARI facility-14
	(10/12/20)	Total 1660 people get leave from quarantine.	Targeted SARI ITC beds-1900 Total Active SARI ITC Beds- 662, Standby- 434
		Current Quarantined People-96	Total Number of Planned Isolation Facility-19
		Released from Isolation-350	Total Number of Active Isolation Facility-10 Total Number of Planned Isolation Beds-400
		PCR machine-02	Total Active Isolation beds-234 Total Active Quarantine Bed-1000
		Ambulance-09	Sample Collection Site-23 232 Doctors and 2073 nurses are providing health services at 116 Health Service Centers

		Vehicles for patient's transport- 05	for 24 hours. Moreover 280 doctors and nurses are being facilitated with training. A new PCR machine has been set up working. A technician has been appointed at IEDCR lab in Cox's Bazar Sadar Hospital. WHO has provided 1200 testing kits and 21075 PPEs.
19.	Nutrition	Protection against threat of nutritional deficiency	1,36,882 children were provided blanket supplementary feeding and 83,145 women other nutrition services.
20	Excavation of canal in camp area	79 km	This task was implemented jointly by UNHCR, IOM, WFP. The engineering works were done by Site Management Engineering Project (SMEP). 79 km excavation has been done in camp area and another 10 km in the adjacent area.
21	Preparedness for Disaster	Relocating the people residing in risk-prone for landslide, cyclone & hill slide.	a) Potential landslide areas are demarked jointly by Dhaka University and Asian Disaster Preparedness Centre (ADPC) funded by UNHCR.
			b) Cyclone Preparedness Program (CPP) has been included in the working group comprised of different organizations including IOM and UNHCR.
			c) All temporary shelters are strengthened with transitional shelter equipment for the preparedness of cyclone.
			d) To date a total of 48,646 individuals from 11,097 families have been relocated from camps – 1,3,4,5,7,8,9,10,12,14,15,16 and 18 to camps – 4,5,6,13,14,15,16,17,18 and 20.
22	Measures taken to protect from wild elephants		As the track and terrain for wild elephants has shrunk, there have been 12 deaths of attack by wild elephants so far within first four months in the new camp area of Kutupalong- Balukhali. To prevent these sort of incidents in future IUCN (International Union for Conservation of Nature) is working on demarking the track for elephant movement with funding from UNHCR. In addition, besides, 50 ERTs (Elephant Response Team) have been formed to prevent attacks (of) by elephants.
23	Conservation of Environment and Forest	So far 1,92,547 Rohinga families and 20,053 Host families have been given LPG and are receiving refills. 25% of the LPG is allocated to host families. LPGs are supplied by UNHCR, IOM, WFP, ICRC, IFRC, Karitas, FAQ, and FIVDB. Under tree plantation activities different NGOs have planted a total of 2,04,300 plants in the last rainy season. This year on 26 August 2020, to plant 3,50,000	To preserve the forest, wood fuel is replaced by LPG gas as well as blanket coverage for LPG cylinder is provided to minimize the risk of catching fire.

		trees on 128 hectors of land, honorable RRRC has inaugurated a massive tree plantation program co-arranged by UNHCR & CNRS.	
24	Education	Informal education activities 5,495 Learning Centers 1,71,101 individuals are provided with education facilities. 9,727 Teachers.	According to international organizations, 5 lakhs 30 thousand children require education. The combined number of various learning facilities are currently 5,495. A total of 9,727 teachers are trained. In these learning facilities 314,926 Rohingya students are being given informal education in English and Myanmar language.
25	Repatriation activities	Construction of repatriation infrastructure	Construction of infrastructure: Two repatriation centers have been constructed in Kerantoli of Teknaf Upazila of Cox's Bazar district and Ghumdhum of Naikkhongchori Upazila, opposite to Ukhiya TB center.
26.	Joint Registration		Joint Verification exercise: This exercise of collecting data of FDMNs according to the agreed form started on 24/06/18. Registration of 8,60,697 individuals from 1,87,517 Families have been completed till August 2020.
27.	Waste Management	FSM Site- 396 Garbage Blocks-2732	A project in the preparatory level to produce electricity from waste recycling which will cover approx. 5,00,000 Rohingya people & local people by Swedish Side & UNDP.
28.	Electrification in the camp area	20 km	20 km overhead distribution line, 6,686 Solar Street Lights, most camp offices has electricity.
29.	The World Bank and the Asian Development Bank projects	Ongoing	The Asian Development Bank and the World Bank have undertaken construction projects of roads, water point drainage, WASH facilities, Cyclone Shelter-cum School, Multipurpose Center and Food Distribution Center.
30.	Livelihood skills training	Homestead Plantation/ Micro Gardening. Sewing Training. Handicraft from Jute & Bamboo. Recycling of Waste Materials. Goat Raising.	Through this project, livelihoods are being provided to the local people through 'Goat Bank' method of raising goats and cultivating vegetables. Implemented by IC NET Limited of Japan
31.	Barbed Wire Fence	Target-145 km Construction completed-42 km Under Construction-103 km Further update is not available.	For the safety of FDMNs, 10 Infantry Division, Bangladesh Army has commenced to construct barbed wire fence around the camps. Total length of the fence would be 145 km. 42 km of the barbed wire fence around larger Kutupalong, Balukhali & Palongkhali has been completed till now.

Total Population	10,569 person
Shifted family at 13-14 January 2021	297 Families
Transfered population at 13-14 January 2021	1394 Person



Information about Bhashanchar

Details	Male	Female	Children	Total Family	Total Population
Shifted in 3-4 December 2020	379	480	812	406 Families	1671 person
Shifted in 28-29 December 2020	435	523	848	447 Families	1806 Person
Total	1003	814	1660	853 Families	3477 Person

Agency working in Bhashanchar				
Office of the Refugee Relief and Repatriation	Officers- 5			
Commissioner	Staff-13			
Distriction/ Upazilla Administration	3 person			
Bangladesh Navy	206 person			
	Permanent- 103			
	Temporary- 103			
Bangladesh Police	Total- 62			
	Male- 32			
	Female- 30			
APBN	Total-239			
	9 APBN- 124			
	2 APBN- 115			
NGO	209 Staff's are working from 22 NGO's with 12			
	female staff. They are providing Food serivces,			
	Health Support and providing Non Food Items as			
	well.			
Fire Service and Civil Defence	A Fire Service and Civil Defence team has visited			
	November 2020. Fire station is under process.			
কৃষি সম্প্রসারণ অধিদপ্তর	কৃষি সম্প্রসারণ অধিদপ্তরের উচ্চপর্যায়ের একটি প্রতিনিধি দল			
	ডিসেম্বর মাসে পরিদর্শন করেছে- লাইভলিহুড / জীবিকা নির্বাহ			
	সম্পর্কিত কার্যক্রম অতি দ্রুত শুরু করার জন্য প্রয়োজনীয় কার্যক্রম			
	মন্ত্রণালয়ের প্রক্রিয়াধীন। এখনো এই কার্যালয় কে এ ব্যাপারে কোন			
	নির্দেশনা সরাসরি প্রদান করা হয়নি।			

Information about Repatriation

বলপ্রয়োগে বাস্তুচ্যুত মিয়ানমার নাগরিকদের প্রত্যাবাসনের লক্ষ্যে বাংলাদেশ ও মিয়ানমারের বিভিন্ন মন্ত্রণালয়ের কর্মকর্তাদের সমন্বয়ে Joint Working Group গঠন করা হয়। এই কমিটি ২০১৮ সালের ১৫-১৬ জানুয়ারি Nay Pyi Taw, Myanmar তে প্রথম বৈঠকে একত্রিত হয়। বিভিন্ন সময়ে প্রত্যাবাসনের লক্ষ্যে প্রণীত ও গৃহীত Arrangement, Agreement ও MoU সমূহ নিম্নরূপঃ

23 November 2017	"Arrangement on Return of Displaced Persons from Rakhine State"
16 January 2018	"Physical Arrangement for Repatriation"
26 January 2018	MoU between UNHCR and GoB on "The Exchange of Personal Data of Forcibly Displaced Myanmar Nationals"
13 April 2018	MoU between GoB and UNHCR on "The Voluntary Return of Forcibly Displaced Myanmar Nationals from Rakhine State of Myanmar"
6 June 2018	MoU between Myanmar, UNDP and UNHCR

মোট বলপ্রয়োগে বাস্তুচ্যুত মিয়ানমার নাগরিকের সংখ্যা	৮,৬৬,৪৫৭ জন, ১,৮৮,৫৪০ পরিবার
মিয়ানমারে প্রেরণের লক্ষ্যে মন্ত্রণালয়ে প্রেরিত সর্বমোট তথ্য	৮,২৯,০৩৬ জন, ১,৮৬,২২৮ পরিবার

প্রত্যাবাসনের লক্ষ্যে ১ম ধার্য তারিখ	১৫ নভেম্বর ২০১৮
প্রত্যাবাসনের লক্ষ্যে ২য় ধার্য তারিখ	২২ আগস্ট ২০১৮

Exchange of FDMN data with Myanmar

	Submitted by Banladesh	Verified by Myanmar				
Batch		Cleared	Terrorist	Not found	Missing family list	Total
1st Batch	8032	5065	68	2431	468	8032
2nd Batch	22432	13201	130	9059	42	22432
3rd Batch	25047	8749	145	2466	0	11360
3rd Batch	0	306	5	94	0	405
	Total =	27321	348	14050	510	41719
	List	Submitte	d to My	anmar		
Submission	Date			Cumulative		Remarks
Batch		Family	Persons	Family	Persons	Kemarks
1st	2/16/2018	1673	8032	1673	8032	Hand writing
2nd	10/29/2018	5213	22432	6886	30464	Print copy
3rd	7/1/2019	5789	25047	12675	55511	Print copy
4th	9/29/2019	11337	50506	24012	106017	Print copy
5th	1/7/2019	3877	17458	27889	123475	Print copy
6th	1/7/2019	105469	474844	133358	598319	Print copy
	Family	Persons				
12/24/2020	52870	230717	List Submitted to Ministry of Foreign Affairs			

Total FDMN	8,66,457
Data sent to Ministry of Foreign Affairs till today	8,29,036
Data sent to MoFA and MoFA sent to Myanmar	5,98,319
Data sent to MoFA but not sent in Myanmar by MoFA	2,30,717